CABINETRY

SELECTION GUIDE

B BOSCH

YOUR STYLE. YOUR WAY.

BEAUTIFULLY YOURS.

With options and opportunities to pique your interest, choosing your preference couldn't be easier with Omega. Peruse our beautiful doors, arranged by category to narrow your style. Then look to our finish options, sure to delight your senses. Go ahead—dream and scheme while planning your beautiful reality!



VENEER FLAT PANEL DOORS

Aldon ♥②	Anson	Barrington 1 ★③	Blair ♥♥◎	Brentwood Q★ 5	Cancun ⊙★ ⑦	Delray 13
Heritage ♥③	Jax Ut1	Kadey ♥★◎	Kali ♥★1	Laroche €∢5	Manor ♥★1	Marco №5
Mecca ♥★②	Metro	Milena ♥★①	Pezzo ®	Provincial 1 ★③	Puritan ♥★①	Renner ♥€1
Rory Constant of the second s	Salona ©3	Tessa ♥♥①	Williamsburg ③ ③			

SOLID RAISED PANEL DOORS



Artesia

Brookside Square A★③





Destin





Province €★6

Melbourne **N**7



Winthrop J★5



Brookside Arch ▲★③



Brookside Cathedral Clio



Highland G★6



Sanibel



Wakefield €€5





Kentwood A*7



Danville A5



Lynnville C★₅



Denison **1**6



Portage A★5

WONDERING WHAT THOSE CODES MEAN?

Flip to the back cover and you will find the key to our door and finish codes found throughout this selection guide. Simply flip open, and the information is at your fingertips as you make your cabinetry selection.

SOLID REVERSED RAISED PANEL DOORS

Bancroft € € ⑤	Beckwith	Benson () (2)	Brighton ① ① ③	Cayhill	Conklin Conklin Conklin	Cottage
Hanover (S)	Harvey	Loring ① ③ ③	Lyssa D S	Madrid Madrid	Marion	Monterey
Morris	Perin Constant of the second se	Plainfield	Plymouth	Richfield T	Riff • • • •	Tamryn ∢ € 3
						(2) (3)

VENEER AND SOLID SLAB DOORS



Pennison ₽★3

Desoto ₽★3

SPECIALTY MATERIAL SLAB DOORS



Nash** •

Nella** T4



Tarin ₽★3



Vail



Ricci**

DETAILS MAKE A DIFFERENCE

CHOOSE THE LOOK YOU LOVE

Love everything about a door except the surrounding edge profile? Or maybe you'd rather have a different style of drawer front? Omega allows you to choose the overlay, drawer front style, and outside edge, creating a look that is uniquely yours. Your Omega Designer will tell you how!

5-Piece Raised

Not all drawer front options shown are applicable to every door. See your Omega Designer for appropriate door/drawer profile combinations.





Decorative Slab

5-Piece Flat







DETAILS MATTER

Creating a design theme around the authenticity of handcrafted detail begins at the workbenches of Omega craftsmen and women.

Door/Drawer Front Pegs are not applicable on every door. See your Omega Designer for availability.



Square Door/Drawer Front Pegs



EXCLUSIVE TO YOU

Looking for something more? Perhaps you've spied a style you'd love to live with—but just can't seem to locate. Your Omega Designer will work to create the look that lives in your mind's-eye, enjoying the freedom of creativity with Omega.



INSET DOOR STYLES

INSET DOORS

Capture the tradition and beauty of inset door styling exactly as you desire. Our options include a slab or five-piece drawer front, hidden or exposed finial hinges, and beaded moulding, as well as 1" thick frame and door options to appeal to the most discerning homeowners. Inset doors are available in our standard finishing offerings, including opaques, and are a classic indicator of fine craftsmanship.



No Bead

Beaded

1" THICK INSET DOORS AND FACE FRAMES

For selective palates, consider our six door styles available in both Beaded and Non-Beaded Inset options. Due to their unique designs, these door styles are mounted in a thicker, one inch face frame. The added depth allows for more detail in the profile and a finer, furniture-quality appearance. Available for Omega Framed only.





Adagio

Bravura A 5



See pages 4-6 to view which door styles are available in inset styling. Look for the 😒 symbol.

Beaded with Finial Hinge



Calendo



Feuring



Forza



Legato



METAL DOORS

ALUMINUM FRAME DOORS

Choose from a variety of Aluminum Frame door profiles in an array of finishes. Perfect for pairing with exciting insert materials, found on the following page—discover modern design via aluminum accentuation.



FRAME FINISHES







* Insert material selection will dictate the visibility of the framework of the door

AF006



Bronze Powder

Coat


Black Powder Coat

See your Omega Designer for availability.

ALUMINUM FRAME INSERTS

Transcend the ordinary by choosing a look you'll find inspiring every day. Meant to pair with Aluminum Frame door profiles, choose from a plethora of materials and finishes for the ambience and effect that makes your house a home.

STANDARD AND PATTERNED*



HIGH GLOSS PARAPAN®

Cobalt Blue



Turquoise

METALLIC FINISH



Natural Aluminum

Brushed Stainless Platinum Ice Steel Look

3FORM® ARCHITECTURAL RESIN



LEATHER



BACKPAINTED GLASS**



CUSTOM ETCHED GLASS DESIGNS***







Quattro Carbon

Wisp Silver Linea Ivory



Antique Brown

- * Low-Iron Clear and Low-Iron Satin Glass also available but not shown.
- ** Custom Color Backpainted Glass also available. White Gloss Backpainted Glass can be used as Magnetic Markerboard (Rare Earth Magnets are recommended).
- *** Available via special order.

DOOR INSERTS

Reflect a look you love, with inserts in resin or glass—from opaque to translucent. Choose from natural materials set into resin or tactile resin patterns, as well as glass inserts that feature textures and motifs culled from great architectural styles.

RESIN INSERTS







Oriana



Reflections



Tropical

River Reed

Bamboo Rhythms Meadow

Sahara

Silhouette


GLASS INSERTS















MULLION DOORS

Nothing says "beautiful design detail" like a mullion door, combined with a glass or resin insert in clear or translucent. Our many styles allow you to create the precise look you want, from classical to deco, farmhouse to modern—or make your own special mix.

MULLION DOORS



Style B





Style J

Style T

Style K




Style V

Clear Artique

1/8" Reeded

1/2" Reeded

Rice Paper - Light Satin Frost Seedy on Clear




TINT. TEXTURE. TRANSFORM.

DREAM IN COLOR.

Choose from seven species and a variety of specialty materials for a look that speaks to you. Top those with stains, paints and textured finishes that range from traditional coloration to trending chromas that exude lasting appeal. Look to Omega as your leader for glaze detailing and applied techniques for capturing your essence of the perfect home.













Beach House





Magnolia





Dove





NEW Maho Bay





NEW Lapis



Blue Lagoon



Amalfi



NEW Endive



NEW Dahlia



Black




DELIGHT WITH COLOR

What's your color story—composed and cool or warm and vibrant? Choose from a wealth of neutral tones, designed to be the perfect backdrop for living. Visit our cabinet visualizer on omegacabinetry.com to see our opaques in action. Change cabinet color, countertops, flooring, and backsplash to explore what color can do for you!

VIEW THE COLOR MY ROOM VIZUALIZER ON OMEGACABINETRY.COM

ALDER AND RUSTIC ALDER FINISHES



Labrador

CHERRY AND RUSTIC CHERRY FINISHES

12			新学 1				
Natural	Butternut	Sage	Nutmeg	Canyon	Sable	Chestnut	Truffle
Porch Swing	Pumice	Riverbed	Desert	Chinchilla	Miso	Pika	Kodiak

Smokey Hills Labrador

MAPLE FINISHES



OAK AND RUSTIC OAK FINISHES



QUARTERSAWN OAK FINISHES

Natural	Butternut	Sage
Ceruse Natural	Riverbed	Dese
Porch Swing	Pumice	Ceru


TEXTURED LAMINATE**





Pergola

Park Bench



PECAN AND RUSTIC PECAN FINISHES

Natural	Butternut	Sage	Nutmeg	Canyon	Kodiak	Chestnut	Sable
Porch Swing	Pumice	Ceruse Natural	Riverbed	Desert	Chinchilla	Miso	Pika
Ceruse Gray	Smokey Hills	Labrador					

WALNUT FINISHES

Natural	Butternut	Nutmeg	Sage	Canyon	Sable	Chestnut	Kodiak
Porch Swing	Pumice	Ceruse Natural	Riverbed	Desert	Chinchilla	Miso	Pika
			T - 44				
Ceruse Gray	Smokey Hills	Labrador	Truffle				

BAMBOO FINISHES**

Natural	Butternut	Sage
Porch Swing	Pumice	Rive
Smokey Hills	Labrador	

WENGE FINISHES**

Natural	Butternut	Sage
Darch Swing	Pumice	Riverbed
Porch Swing Smokey Hills	Labrador	Riverbed

HIGH GLOSS LAMINATE**







Desert

Chinchilla

Miso

Pika

Truffle



GLAZE OPTIONS

Nearly every stain is available with a selection of light or dark glaze options, allowing you to choose the look that works best for your project. Penned glazes, available on stains and opaques, are meant to highlight and accentuate the profiles of a door, while flooded glazes, available in stains only, change the overall tone of the underlying stain. See your designer for details.





Cherry Desert (no glazing)



Maple Beach House (no glazing)

Coffee



FINISH PENNED GLAZES

Coffee

FINISH FLOODED GLAZES



Porcelain

Onyx

OPAQUE PENNED GLAZES



Pewter





SPECIALTY FINISH TECHNIQUES

BRUSHED GLAZES

This beautiful technique consists of a base color that is touched with a directional brush stroke. Applied by hand, this finish creates unparalleled depth and movement to the final product. Finish combinations present looks that range from aged or weathered, to a modern contemporary feel. Choose from the rich black tones of Brushed Ebony, the lush brown nuances of Brushed Sepia, the softer, more subtle brown of Cappuccino, or the darker brown finish yet subtle touch of Hazelnut. Ebony and Sepia will have a heavier intensity brush stroke, where Cappuccino and Hazelnut will have a softer more subtle brush stroke. Carefully applied by hand, brush strokes follow the directional wood grain of the selected door.



Brushed Cappuccino

Maple Beach House



Cherry Desert



Brushed Cappuccino





Brushed Sepia



Brushed Ebony





Brushed Hazelnut



Brushed Sepia



Brushed Ebony

STANDARD SHEEN

A semi-gloss top coat, the standard on all Omega stained product.


ICED TOP COAT SHEEN

Pearlescent characteristics provide a subtle luminous reflection, enhancing the finish with a soft radiant glow.

TOP COAT TECHNIQUES

ICED TOP COAT SHEEN

With its subtle opalescence, our exclusive top coat transforms any finish, glaze or opaque, giving it a unique shimmer. It is applied to the entire exterior unit, not only doors and drawers. This gentle layer of frosting is so distinctive that we recommend you look at an actual sample to appreciate its full effect.



ULTRA MATTE SHEEN

An ultra matte sheen absorbs light rather than reflecting it, resulting in a subtle muted appearance. The color appears more solid from all angles which means your kitchen will have a smooth look, no matter the time of day. With some gloss finishes, different lighting can dramatically change the look.



ADDITIONAL TECHNIQUES AVAILABLE

Ask your Omega Designer how.

ULTRA MATTE SHEEN

A low sheen top coat available on all Omega stained finishes.



Cherry Smokey Hills Iced Cherry Smokey Hills

Take your cabinetry finish wish list to the next level. For applied moulding door styles, we're happy to add a Second Color.

SPECIALTY EFFECTS

ANTIQUING AND VINTAGE TOUCH

Antiquing creates heirloom appeal by using lighter and fewer effects than Vintage Touch. The antiqued look of natural wear is achieved by lightly sanding and softening profiles, applying realistic looking worm holes, light dents and chiseling with randomly scraped profiles. All special effects are applied prior to finish. The underlying wood is not exposed with this technique.

Vintage Touch creates vintage appeal by randomly distressing the wood with dents, rasping, speckling, applying worm holes, and features the sand over of profiles before and after finish, exposing the underlying wood. A gray toned edging is applied to soften the exposed areas creating a look that simulates the natural wearing of wood resulting from years of use.


finish technique	DISTRESSING	SAND OVER	SAND THROUGH.	SPECKLING	WORM HOLES
Antiquing	•	•			•
Vintage Clear		•	•		
Vintage Touch	•	•	•	•	•

FINISHES WITH SPECIAL EFFECTS

Enjoy a unique group of finishes paired with striking special effects. Omega has carefully considered door style, stain color and glaze pairing along with Vintage Touch methodology and Antiquing, resulting in a dramatic presentation that truly shows the possibilities that Omega offers.



Heirloom Black Blackberry



CUSTOM COLORS

CUSTOM OPAQUES

Dream in color, we'll make it come true! With two levels of color selection to choose from, your Omega Designer will guide you in the right direction. We have a breadth of colors available from any national paint manufacturer, or supply a fabric swatch or artifact to match and custom color has a whole new meaning!



CUSTOM STAINS AND TECHNIQUE

Perhaps you've happened upon a wood stain or particular technique that has become the object of your desire. Supply a minimum 6" x 6" solid wood sample and Omega will produce a door to match. We'll send half to you for approval, while we keep the other for reference. See your Omega Designer for details.

QUALITY EXECUTION.

THAT'S WHAT DRIVES OMEGA.

Sincere effort and skilled execution are at the forefront of what we do, with master craftsmen and -women who are truly artisans of their trade. We build beautiful cabinetry day in and day out, with the intention that you'll love your finished product and enjoy the everyday excellence of Omega.



COMECA C A B I N E T R Y



BUILDING A PASSION FOR WHAT WE DO.

1. IN THE BEGINNING.

We start with raw wood. Lumber—in board feet and a variety of species—right off the truck and into our Rough Mill. This is where your cabinetry begins. Meticulously sorted, expertly milled and then hand-crafted into a work of art.

2. THE BEST TOOLS OF THE TRADE.

Selecting the best tool for a task doesn't always mean choosing high technology. At Omega, we match device to assignment, knowing that often, time-honored methods are best.

3. OUR PEOPLE ARE OUR GREATEST ASSET.

Skill and sensibility is what makes our product great. The human touch that goes into every piece with precision and thoughtfulness is non-negotiable.

4. FURNITURE QUALITY AS STANDARD.

We build cabinetry on the order of fine furniture. Expect dovetailed joints on drawers, drawer glides that move quickly and smoothly, and gently close with a push of a fingertip.

5. CARE AND CRAFTSMANSHIP, IT'S OUR BOTTOM LINE.

Painstaking care with an eye for detail, it's evident in everything we do. We value the folks that build our products, and you'll appreciate the conscious effort applied to every project.







OMEGA CONSTRUCTION DETAILS

At Omega, we offer beautiful choices for creating a look you'll love, along with the financial allocation that you desire to attribute to your project. The appropriate construction platform selection is something that you'll want to discuss with your Designer as you choose between Framed and Full Access. Each features the same great looks, yet offers distinctive differences tailored just for you.

FRAMED

With over 160 modifications and available in a variety of overlays, including inset. Generally considered more traditional in styling, it can range from sleek and minimalist, to highly detailed and ornate. Omega framed cabinetry is crafted with time tested materials and construction techniques. Choose from any of our fashion forward door, wood, finish choices or customize to create a look of your own.



FULL ACCESS

A full complement of door styles plus the addition of modern material options pair with Full Access construction for a sleek look. Enjoy over 55+ modifications and custom quoting.



		FRAMED	FULL-ACCESS
DOORS	3/4" solid hardwood doors and a variety of other solutions	•	•
	1″ thick inset hardwood doors	•	
FRAMES	3/4" solid hardwood face frames	•	
DRAWER	5/8" hardwood drawer and plywood bottom with sanded dovetail joinery	•	•
	Soft-close, full-extension glides on drawers and roll-out trays	•	•
SHELVING	3/4" thick plywood shelves with vinyl edge banding	•	•
	3/8" top and floor	•	
top/floor	3/4" top and floor		•
CABINET SIDES	1/2" sides	(on designer and full overlay)	
	3/4" sides	on inset and cabinets taller than 96")	•
HINGES	Integrated Soft-Close hinges	•	•
CABINET INTERIORS	Natural woodgrain or white laminate interiors	•	•
	Species Interior on stained product	•	•
INTERIORS FOR PREP FOR GLASS/	Matching Opaque interior on opaque product	•	•
MULLION DOORS	Contrasting Interior Color option	optional	
cabinet ends	Multiple finished end treatments	•	•
door Options	Selectable drawer front, and outer profile options available on applicable door styles	•	•
	Selectable overlays	•	
	Custom Door Configuration	optional	optional
FINISH	Custom opaque color match capabilities	•	•
OPTIONS	Custom stain, or techinque color match capabilities		•

Omega cabinetry has multiple upgrades available to customize your cabinetry. Please see your designer for details.

SHOWN. SELECTABLE OVERLAY, DRAWER FRONT, AND OUTSIDE PROFILE OPTIONS AVAILABLE ON MOST DOORS. See your Designer for details. Available in A, C, M, O, P, QSO, RA, RC, RO, RP, W Available in A, C, M, O, P, QSO, RA, RC, RO, RP C Available in A, C, M, O, P, RA, RC, RO, RP, W Available in A, C, M, O, P, QSO, RC, W Available in A, C, M, O, QSO, RA, RC Available in A, C, M, O, P, RA, RC, W G Available in C, M, O, P, QSO, RC, W Available in A, C, M, O, P, QSO, W Available in A, C, M, O, RA, RC, W Available in A, C, M, O, P, RC, W 🚯 Available in A, C, M, O, RA, RC Available in C, M, O, P, RC, W Mathematical Available in A, C, M, O, P, RC Navailable in A, C, M, O, RC Available in C, M, RC Available in B, C, M, QSO, W, WG Available in M S Available in HL Available in TL • Available in A, C, M, O, QSO, W V Available in A, C, M, O, OSO, RA, RC, W W Available in A, C, M, O, P, QSO, RA, RC, W 🕏 Available in Inset A: Alder B: Bamboo C: Cherry M: Maple O: Oak HL: High Gloss Laminate TL: Textured Laminate P: Pecan QSO: Quartersawn Oak

MORE OPTIONS ARE AVAILABLE THAN

RA: Rustic Alder RC: Rustic Cherry RO: Rustic Oak RP: Rustic Pecan W: Walnut WG: Wenge

Price column 0

1 Price column 1 Price column 2

③ Price column 3

④ Price column 4

⑤ Price column 5

6 Price column 6

Price column 7

• Not available in Omega Full Access Series ** Only available in Omega Full Access Series

43 omegacabinetry.com

DREAM. SEEK. ACHIEVE.

On the reverse side, you will find the key to our door and finish codes found throughout this selection guide. Simply flip open, and the information is at your fingertips as you make your cabinetry selection.







omegacabinetry.com #OmegaCabinetry © 2023 MasterBrand Cabinets LLC. All rights reserved.

Styles, product availability and construction may vary slightly from those shown in this catalog due to material availability and/or design evolution. Specifications are subject to change without notice. For more details, please see www.omegacabinetry.com or contact your designer.

Product photography and illustrations have been reproduced as accurately as printing technologies permit. To ensure highest satisfaction, we strongly recommend you view an actual sample for best color, wood grain and finish representation.